
MINNESOTA STATE COLLEGES AND UNIVERSITIES BOARD OF TRUSTEES Agenda Item Summary Sheet



Brief Description:

Federal law requires an annual audit of major federal financial assistance programs, including the student financial aid programs. The firm of CliftonLarsonAllen, LLP conducted the audit as part of its responsibilities as principal auditor for MnSCU. The auditor's report on compliance for the major federal award programs expressed an unqualified opinion. The audit report contains two isolated compliance findings related to certain federal financial aid regulations.

MnSCU received over \$311 million in federal grants and students borrowed nearly \$737 million of federal loans in fiscal year 2013.

Minnesota Office of Higher Education regularly conducts audits of colleges and universities.

Scheduled Presenter(s):

Beth Buse, Executive Director, Office of Internal Auditing Christopher Halling, System Director for Financial Aid Craig Popenhagen, Principal with CliftonLarsonAllen, LLP


BOARD OF TRUSTEES MINNESOTA STATE COLLEGES AND UNIVERSITIES


BOARD INFORMATION

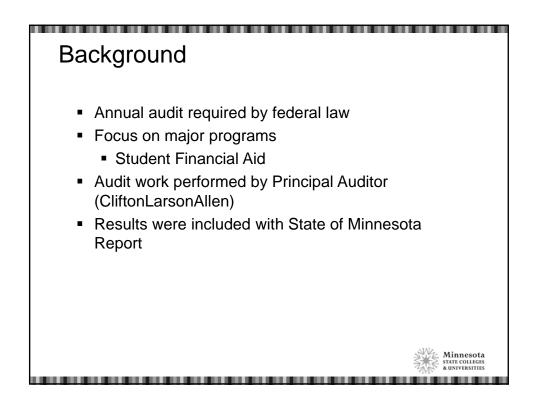
REVIEW RESULTS OF FINANCIAL AID AUDITS

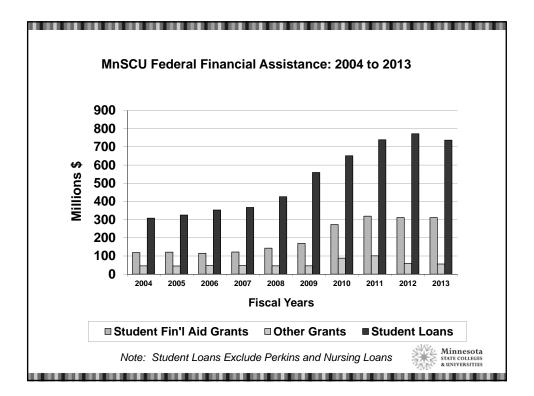
BACKGROUND

Copies of Minnesota State Colleges and Universities Schedule of Expenditures of Federal Awards for the Year Ended June 30, 2013 were provided to members of the Board of Trustees in the Board materials for the May 21, 2014 meeting. Additional copies will be made available at the meeting. The report was prepared by the firm of CliftonLarsonAllen LLP as part of its responsibilities as principal auditor for the Minnesota State Colleges and Universities. The results of this report were incorporated into the State of Minnesota's Single Audit report that was released in late March. Copies of that report are available on the Minnesota Management and Budget web site at (http://www.mmb.state.mn.us/2013-cafr). The Minnesota Office of Higher Education conducts regular program reviews of state paid financial aid administered by MnSCU colleges and universities. The attached PowerPoint presentation provides a summary of audit work completed on federal and state student financial aid programs. Date Presented to the Board of Trustees: May 21, 2014



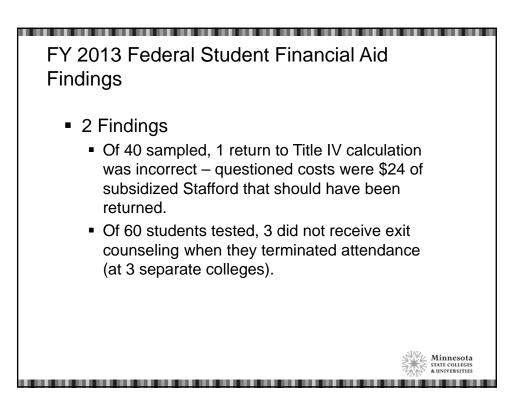








Program Title	FY13 Total	FY12 Total	Amount Change	% Change
Federal Pell Grant Program	\$296,890,308	\$297,167,750	(\$277,442)	-0.19
Federal Work-Study Program	\$6,698,056	\$7,179,090	(\$481,034)	-79
Federal Supplemental Education Opportunity Grants	\$6,451,325	\$6.089.367	\$361,958	
Academic Competiveness Grants	\$43.500	\$69.646	(\$26,146)	
National Science and Math Talent (Smart) Grants	\$31,680	\$45,150	(\$13,470)	
Teacher Education Assistance for College and Higher Ed. Grants	\$498,304	\$454,803	\$43,501	
	s \$310,613,173	\$311,005,806	(\$392,633)	-0.19

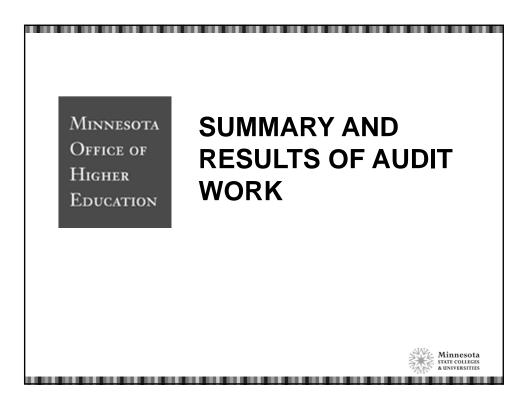
Program TitleFY13 TotalFY12 TotalAmount ChangeFederal Direct Student Loans\$736,667,111\$771,876,888\$35,209,777-5%	Program Title FY13 Total FY12 Total Change % Change	Program Title FY13 Total FY12 Total Change % Change	Fiscal Year C Federal Loan	-	rison –		
Federal Direct Student Loans \$736,667,111 \$771,876,888 \$35,209,777 -5%	Federal Direct Student Loans \$736,667,111 \$771,876,888 \$35,209,777 -5%	Federal Direct Student Loans \$736,667,111 \$771,876,888 \$35,209,777 -5%			FY12 Total		% Change
			Federal Direct Student Loans	\$736,667,111	\$771,876,888	\$35,209,777	-5%





Fiscal Year	Total Findings	Questioned Costs
2006*	6	\$1,479,644
2007	8	10,323
2008	3	0
2009	5	4,567
2010	4	4,698
2011	3	0
2012	3	0
2013	3	24
Total	32	\$1,499,256





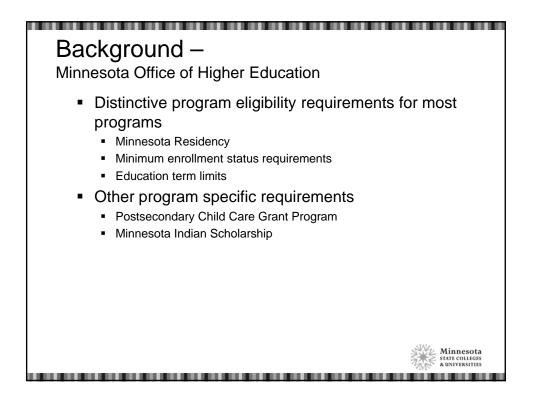
Background
Summary for All Participating Minnesota Higher
Education Institutions

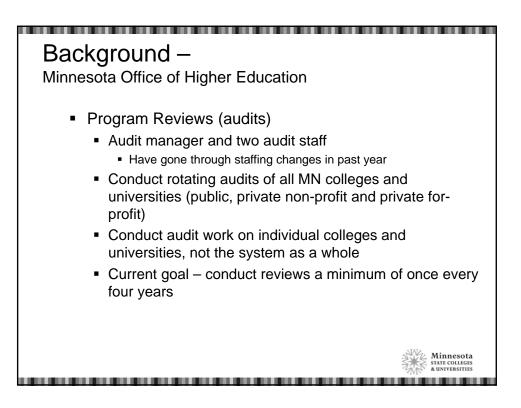
Program	Dollars Appropriated (FY2014)	Funds Awarded to Students (FY2013)	Number of Students Receiving Aid (FY2013)	Number of MN Institutions Participating (FY2013)
Minnesota State Grant	\$179,141,000	\$161,418,000	99,440	114
State Work Study	\$14,502,000	\$14,490,000	10,633	83
Postsecondary Child Care Grants	\$6,684,000	\$5,649,000	2,666	68
Minnesota Indian Scholarship	\$3,100,000	\$2,385,000	758	74
Public Safety Officer Survivor's Grants	\$100,000	\$63,000	8	6
Minnesota SELF Loans	\$0	\$67,408,000	10,888	122
Total	\$203,527,000	\$251,413,000		

12

6

Postsecondary Child Care Grant \$5,649,000 \$4,788,143 85% \$6,524,000 \$5,054,000 779 Public Safety Officer's Survivor Grant \$63,000 \$1,233,303 \$2% \$1,843,000 \$1,218,000 669 Minnesota Indian Scholarship \$2,385,000 \$7,820,399 54% \$19,599,000 \$9,673,000 499	Student Financial Aid Programs Administered by MOHE	Total FY 2013 Awarded	MnSCU FY 2013 Awarded	MnSCU %	Total FY 2011 Awarded	MnSCU FY 2011 Awarded	MnSCU %
Public Safety Officer's Survivor Grant \$63,000 \$1,233,303 \$2% \$1,843,000 \$1,218,000 669 Minnesota Indian Scholarship \$2,385,000 \$1,233,303 52% \$1,843,000 \$1,218,000 669 Minnesota State Work Study \$14,490,000 \$7,820,399 54% \$19,599,000 \$9,673,000 499	State Grant	\$161,418,000	\$64,765,000	40%	\$119,829,000	\$36,849,000	31%
Minnesota Indian Scholarship \$2,385,000 \$1,233,303 52% \$1,843,000 \$1,218,000 66% Minnesota State Work Study \$14,490,000 \$7,820,399 54% \$19,599,000 \$9,673,000 49%	Postsecondary Child Care Grant	\$5,649,000	\$4,788,143	85%	\$6,524,000	\$5,054,000	77%
Minnesota State Work Study \$14,490,000 \$7,820,399 54% \$19,599,000 \$9,673,000 499	Public Safety Officer's Survivor Grant	\$63,000			\$74,000	\$16,000	22%
	Minnesota Indian Scholarship	\$2,385,000	\$1,233,303	52%	\$1,843,000	\$1,218,000	66%
	Minnesota State Work Study	\$14,490,000	\$7,820,399	54%	\$19,599,000	\$9,673,000	49%
Student Educational Loan Fund (SELF) \$67,408,000 \$18,272,876 27% \$69,700,000 \$25,171,000 369	Student Educational Loan Fund (SELF)	\$67,408,000	\$18,272,876	27%	\$69,700,000	\$25,171,000	36%





-	dits – nesota Office	of Higher Ed	ucation	
		nesota State Co	lleges and Univers ding History	sities
	Fiscal Year	Audit Reports Issued	Total Recommendations	Total Amount Repaid
	2008	7	29	\$33,648
	2009	12	29	\$16,523
	2010	15	67	\$20,310
	2011	3	22	\$3,882
	2012	12	74	\$44,616
	2013	7	71	\$5,322
	2014*	10	49	\$6,909
	Total	55	289	\$124,301
	* - Thru /	April 2014		Minnesota state collects & universities

